

CLIMA ELITE 5800

Insulated Carriage Style Garage Doors







Clima Elite 5800

BEST



Door: Ltd Lifetime | Hardware: 5 yr | Springs: 3 yr





THERMAL RATING





15.7

Note: A lower U-Factor number indicates a higher efficiency

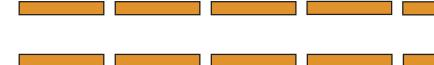
- Steel Construction
- 2" Door
- 1-1/2" Polyurethane Insulation
- White (Field Paint Option)
- 144 Panel + Window Designs

Thermal Rating

Customizations

Low Maintenance

Luxury Level



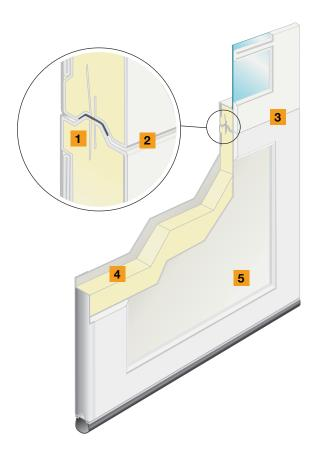
Section Detail



Our Clima Elite window mullion has no joints, attractive detailing, and crisp corners. Glass is sealed with bonding tape around the perimeter of the window and on the back of the grid, providing superior weather protection and greater ease when field painting.



Timeless Carriage-House Looks with Unbeatable Energy-Efficiency



Precise Thermal Break

1

Increased thermal efficiency is achieved by our conductionresistrant thermal break.

Proprietary Urethane Blend

4

Perfected over generations, our precisely-engineered polyurethane outperforms its competitors in strength, energy efficiency, and density every time.

Insulated Tongue & Groove

2

Our joints are sealed with insulating foam and joint tape to reduce air flow and heat loss.

Steel Construction

5

Our top-of-the-line galvanized steel is treated with 4 layers of strength and weather resistance.

Custom Overlays on Smooth Polyurethane Insulated Panels


3

Custom-machined overlay material enables multitudes of design options along with the beauty of recessed window placement. Smooth, triple-reinforced steel extends across the entire section for robust hardware mounting. An internal steel layer creates additional stability.

Panel Design Groups L & M

CHOOSE YOUR PANEL DESIGN.

Panels come in four different styles allowing you to choose the perfect match for the design of your home.

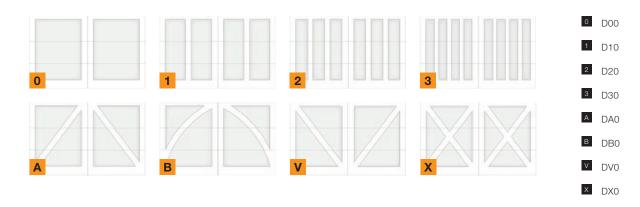


- 1 DOLOS
- 2 D1L0S
- 3 D2L0S
- 4 DALOS
- DVL0S
- 6 DOLOA
- 7 D1L0A
- D2L0A
- 9 DALOA
- 10 DVL0A
- 11 DOMOS
- 12 D1M0S
- 13 D2M0S
- 14 DAMOS
- D0M0A
- D1M0A
- D2M0A
- DAMOA
- DVM0A
- DXM0S
- 22 DXMXS
- 23 DKM0S
- DXM0A
- 25 DXMXA
- 26 DKM0A

Clima Elite 5800


Panel Design Options

Panel Design Groups



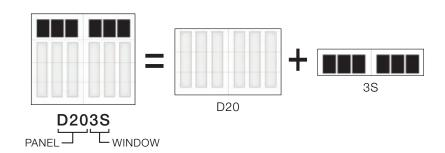
Window Designs

Pair any panel design from the above groups (0, 1, 2, 3, A, B, V, X) with any window layout below.



Mix & Match

By mixing and matching panel designs with window designs you can create all sorts of looks to perfectly match your home's aesthetic.



Glass Options

- *Glass Options are available in uninsulated or insulated variants
- **Laminate glass options not available in insulated variant




- Clear
- 2 Bronze
- 3 Satin Etch
- Gluechip
- 5 Privacy
- 6 Mistlite
- 7 Obscure
- 8 Gray

Decorative Hardware Options

Enhance the look of your garage door with our attractive powder coated decorative hardware kits.





- Deco Kit B Malleable Iron
- Deco Kit C Stamped Steel



SIX PRODUCTION PLANTS, ONE FAMILY

As one of the world's leading manufacturers of door systems, we're committed to providing the best quality, value, and selection. Whether residential, commercial or industrial, we have the solutions you're looking for. Each Hörmann product gives you the perfect array of benefits and options to satisfy your customers.











USA

Toll Free: 800.365.3667 Email: info@hormann.us Website: hormann.us

Canada

Toll Free: 866.792.9968 Email: info@hormann.ca Website: hormann.ca

Mexico

Toll Free: 52 (81) 8308 7481 Email: info@hormann.com.mx Website: hormann.mx




























Follow us on social media







