

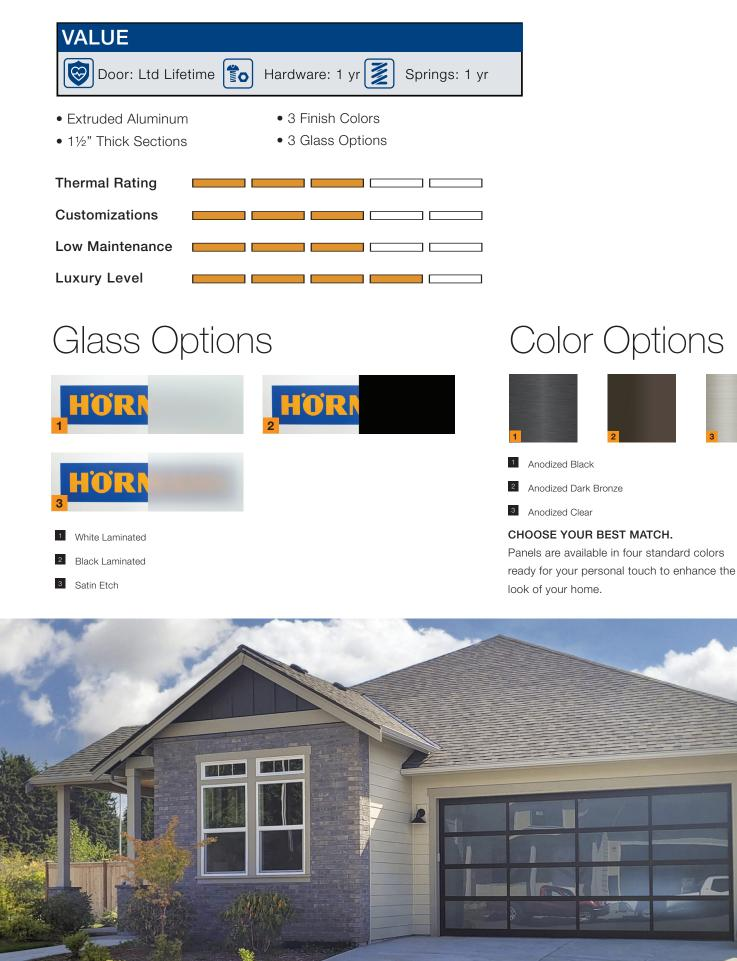
## LUMA CLASSIC 7400

Contemporary Style Aluminum Garage Doors



## Luma Classic 7400

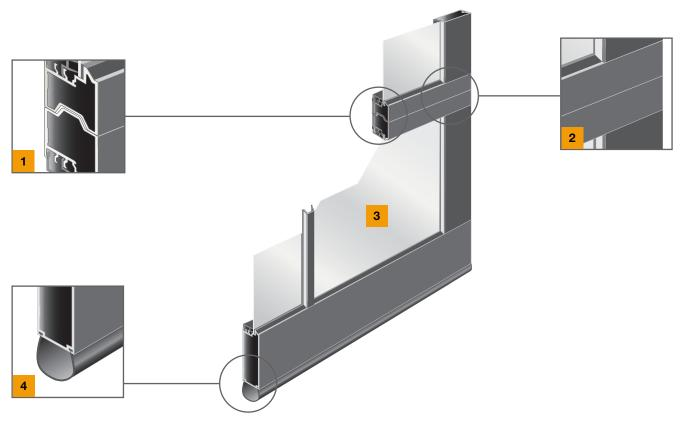
Formally marketed as Builder Classic



### Luma Classic 7400

Panel Features

# The Industry Leader in Innovative Door Safety, Luxury, and Selection



Tongue & Groove Section JointsPrecisely designed section jointswith compressible gasket reduceair infiltration and create weathertight seal.

#### Glass Options 3

1/8" Satin Etch Glass, 7/32" WhiteLaminate or 7/32" Black Laminateglass options offer exceptionallook.

#### Anodized Aluminum Frame 2

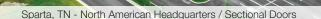
Frame members are mechanically fastened at joints creating an exceptionally high strength door frame.

Keeps out wind, rain, debris and other elements for added energy savings.

Bottom Weather Seal 4

Door Size	Door Frame Sections/Panels
8' x 7'	4/2
8' x 8'	4/2
9' x 7'	4/2
9' x 8'	4/2
16' x 7'	4/4
16' x 8'	4/4

## HÖRMANN NORTH AMERICA



## FIVE PRODUCTION PLANTS, ONE FAMILY



Puyallup, WA - Sectional Doors



Barrie, ON Canada - High Performance Doors



Montgomery, IL - Sectional Doors



Burgettstown, PA - High Performance Doors

As one of the world's leading manufacturers of doors we're committed to providing the best quality, value, and selection. Whether residential, commercial or industrial, we have the door you're looking for. Each Hörmann product gives you the perfect array of benefits and options to satisfy your customers.

USA Toll Free: 800.365.3667 Email: info@hormann.us Website: hormann.us

Canada Toll Free: 866,792,9968 Email: info@hormann.ca Website: hormann.ca

Mexico Toll Free: 52 (81) 8308 7481 Email: info@hormann.com.mx Website: hormann.mx











Education Provider





AVAILABLE FROM:

**NBWA** 

















